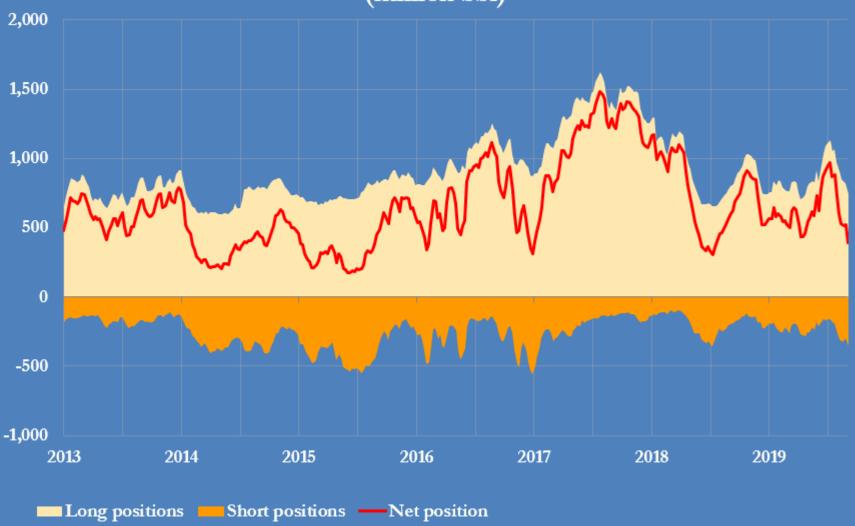
## Hedge fund petroleum positions Close of business on March 3

JOHN KEMP REUTERS

9 Mar 2020

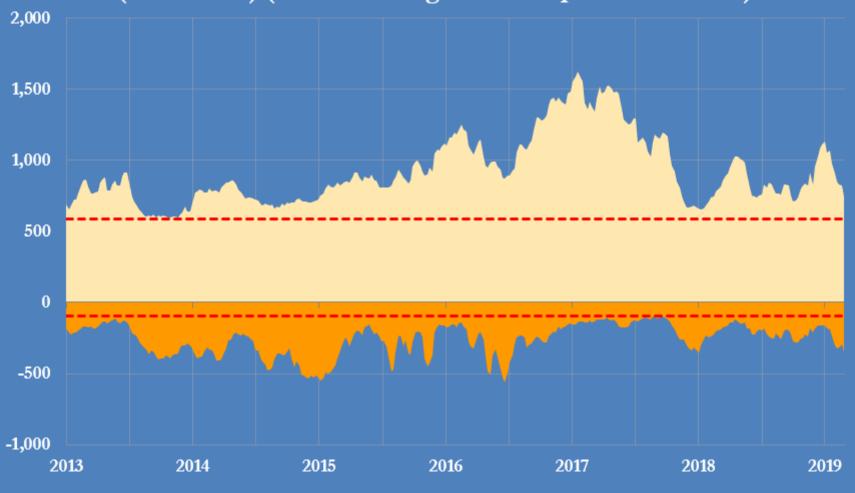
Money managers' total long and short positions in Brent, WTI, U.S. gasoline, U.S. heating oil and European gasoil (million bbl)



Source: U.S. Commodity Futures Trading Commission, ICE Futures Europe

@JKempEnergy

Money managers' total long and short positions in Brent, WTI, U.S. gasoline, U.S. heating oil and European gasoil (million bbl) (structural long and short positions shown)

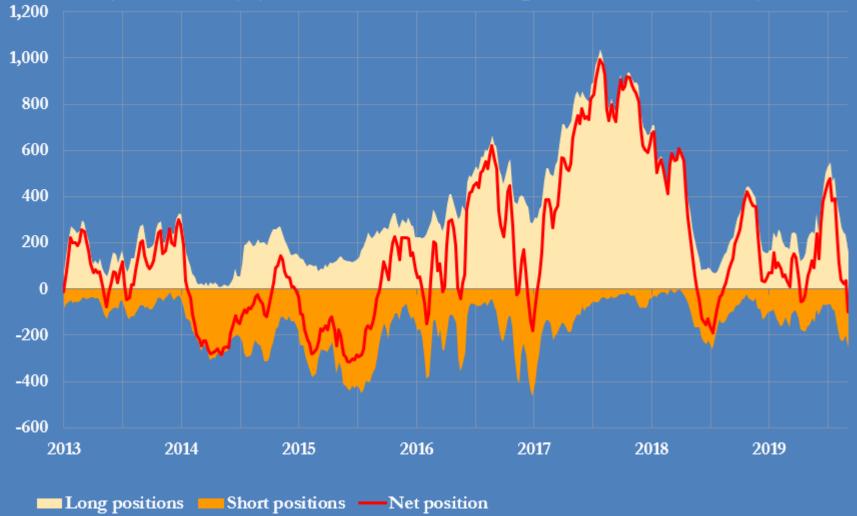


■ Long positions

Short positions

Source: U.S. Commodity Futures Trading Commission, ICE Futures Europe @JKempEnergy

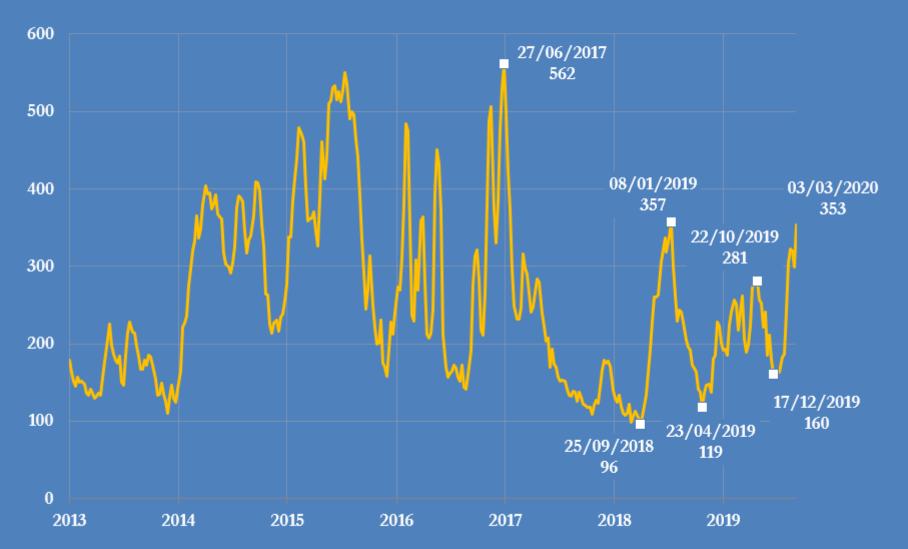
Money managers' total long and short positions in Brent, WTI, U.S. gasoline, U.S. heating oil and European gasoil (million bbl) (minus "structural" long and short positions)



Source: U.S. Commodity Futures Trading Commission, ICE Futures Europe

@JKempEnergy

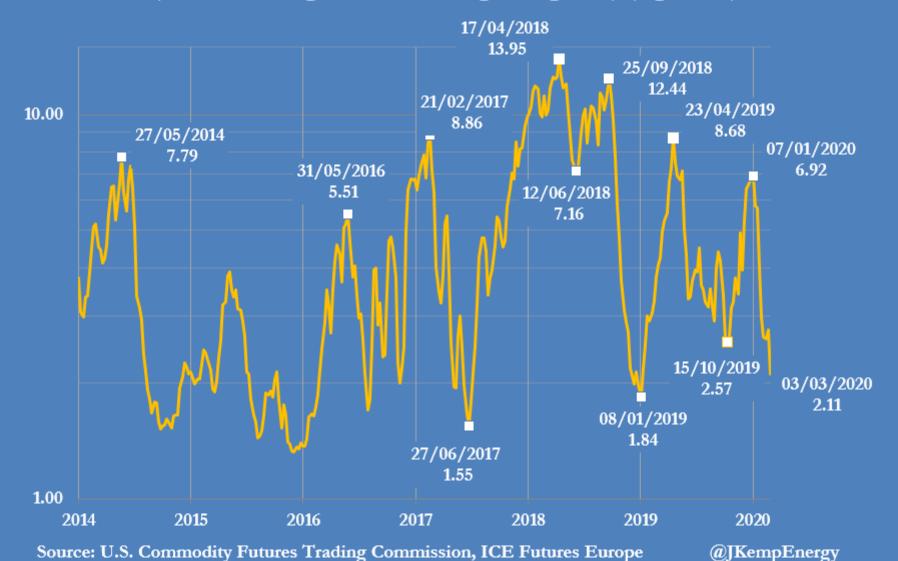
## Money managers' total short positions in Brent, WTI, U.S. gasoline, U.S. heating oil and European gasoil (million bbl)



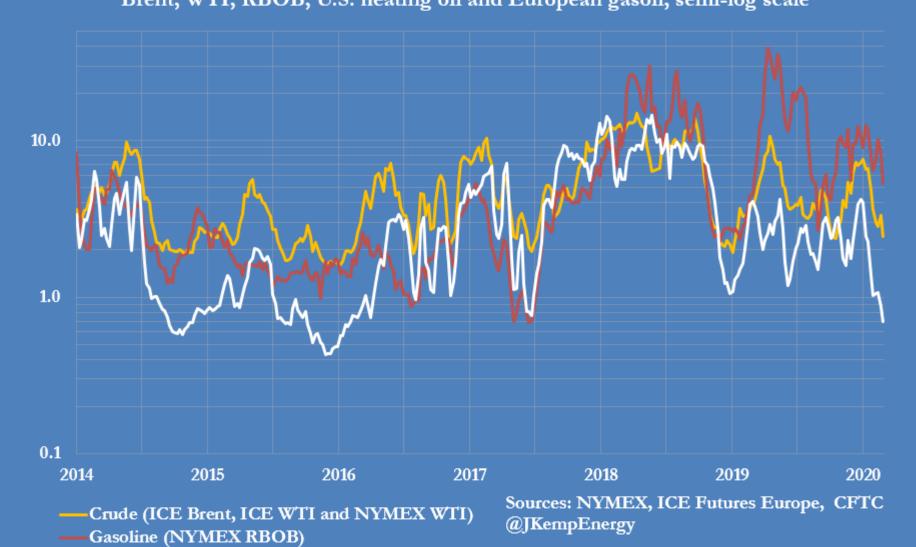
Source: U.S. Commodity Futures Trading Commission, ICE Futures Europe

@JKempEnergy

## Ratio of money manager long to short positions in petroleum (Brent+WTI+gasoline+heating oil+ gasoil) (log-scale)



## Ratio of money managers' long to short positions in crude, gasoline and middle distillates, 2014-2020 Brent, WTI, RBOB, U.S. heating oil and European gasoil, semi-log scale



-Distillates (NYMEX Heating Oil and ICE Gasoil)