Hedge fund petroleum positions at the end of 2019 Selected indicators

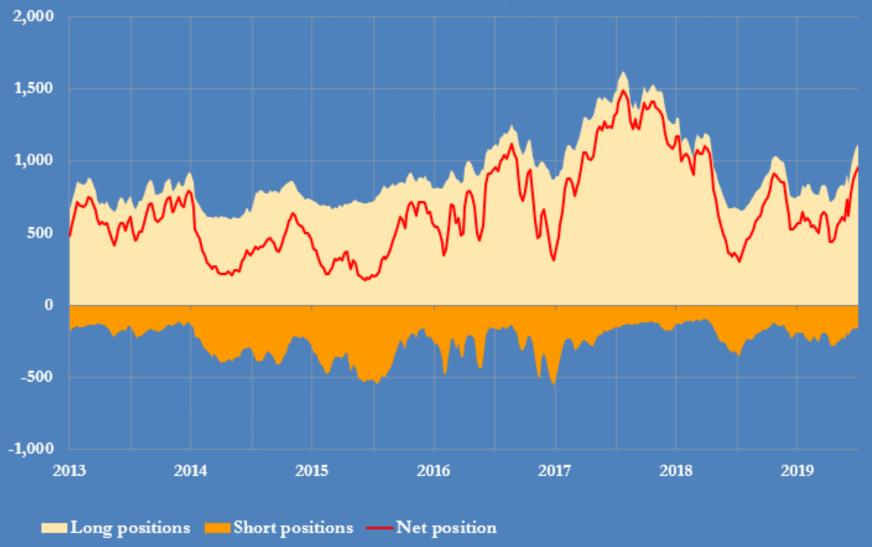
JOHN KEMP REUTERS 8 Jan 2020

Hedge fund and other money managers' net positions in the course of 2019 million barrels, net long (+) or net short (-)

	31-Dec-18	Minimum (month)		Maximum (month)	31-Dec-1 9
Brent	152	152	(Jan)	411 (Dec)	411
U.S. crude (NYMEX+ICE)	121	85	(Jan)	327 (Apr)	326
U.S. gasoline	56	42	(Sep)	115 (Apr)	106
U.S. diesel	1	-19	(Jun)	21 (Oct)	21
European gasoil	2	2	(Jan)	96 (May)	87
Total petroleum	333	302	(Jan)	951 (Dec)	951

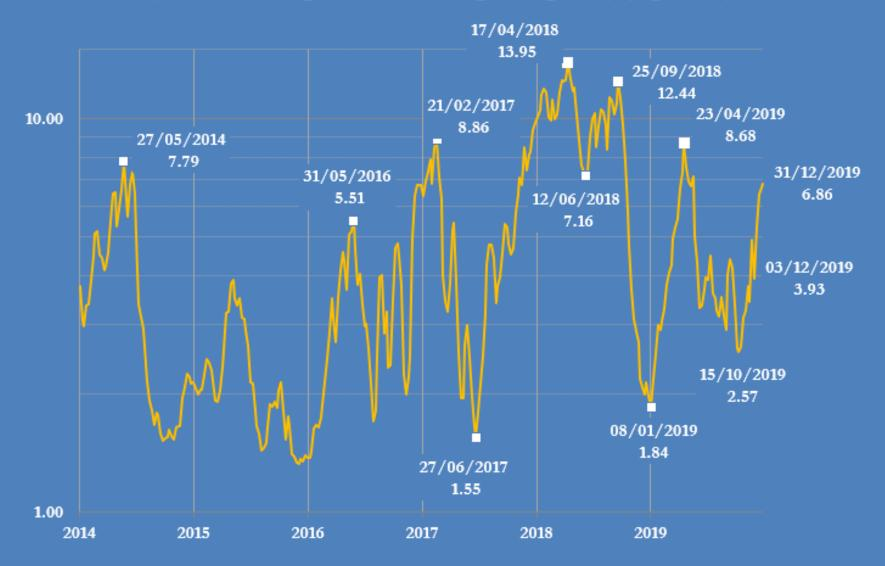
Sources: U.S. Commodity Futures Trading Commission and ICE Futures Europe @JKempEnergy

Money managers' total long and short positions in Brent, WTI, U.S. gasoline, U.S. heating oil and European gasoil (million bbl)



Source: U.S. Commodity Futures Trading Commission, ICE Futures Europe

Ratio of money manager long to short positions in petroleum (Brent+WTI+gasoline+heating oil+ gasoil) (log-scale)



Source: U.S. Commodity Futures Trading Commission, ICE Futures Europe

Money managers' long and short positions in Brent futures and options contracts (million barrels) (ICE Brent)

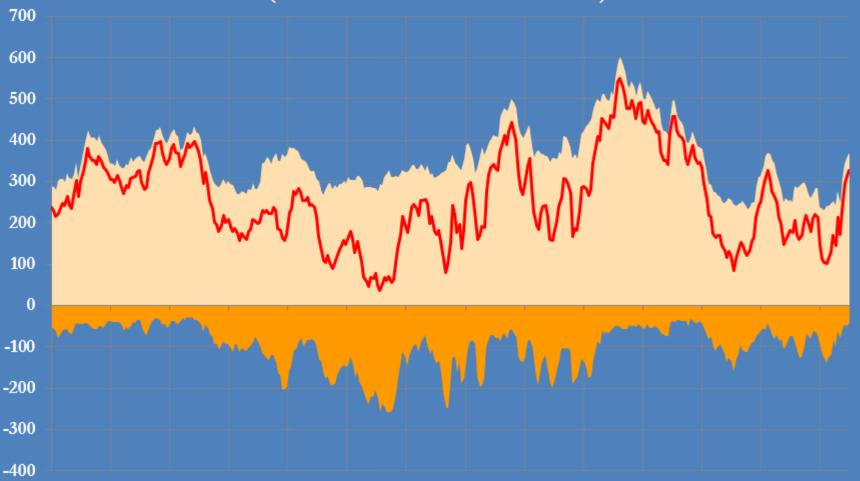


Apr 13 Oct 13 Apr 14 Oct 14 Apr 15 Oct 15 Apr 16 Oct 16 Apr 17 Oct 17 Apr 18 Oct 18 Apr 19 Oct 19

Gross Long Positions
Gross Short Positions
Net Long (+) or Short (-) Position

Source: ICE Futures Europe @JKempEnergy

Money managers' long and short positions in WTI futures and options contracts (million barrels) (NYMEX WTI and ICE WTI)

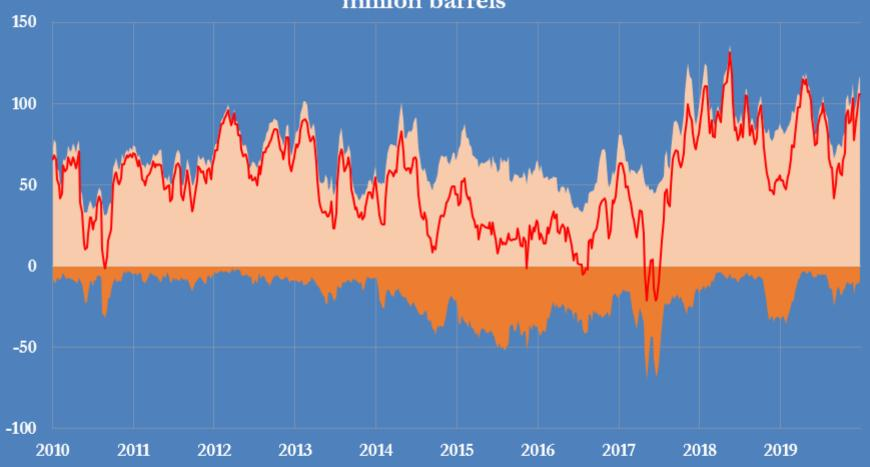


Apr 13 Oct 13 Apr 14 Oct 14 Apr 15 Oct 15 Apr 16 Oct 16 Apr 17 Oct 17 Apr 18 Oct 18 Apr 19 Oct 19

Gross Long Positions
Gross Short Positions
Net Long (+) or Short (-) Position

Source: CME Group, ICE Futures Europe @JKempEnergy

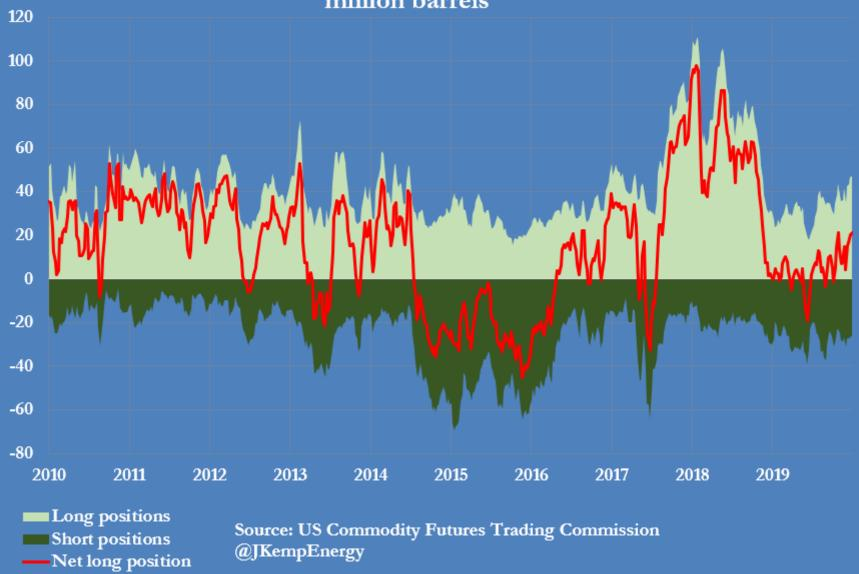
Money managers' long and short positions in New York gasoline futures and options, NYMEX RBOB contract, million barrels



Long positions
Short positions
Net long position

Source: US Commodity Futures Trading Commission @JKempEnergy

Money managers' long and short positions in New York heating oil futures and options, NYMEX #2 heating oil, million barrels



Money managers' long and short positions in ICE gasoil futures and options (million tonnes)

