Brent spreads after the attack on Saudi oil installations Selected indicators

JOHN KEMP REUTERS

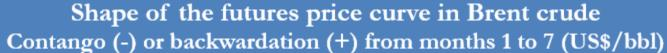
19 September 2019

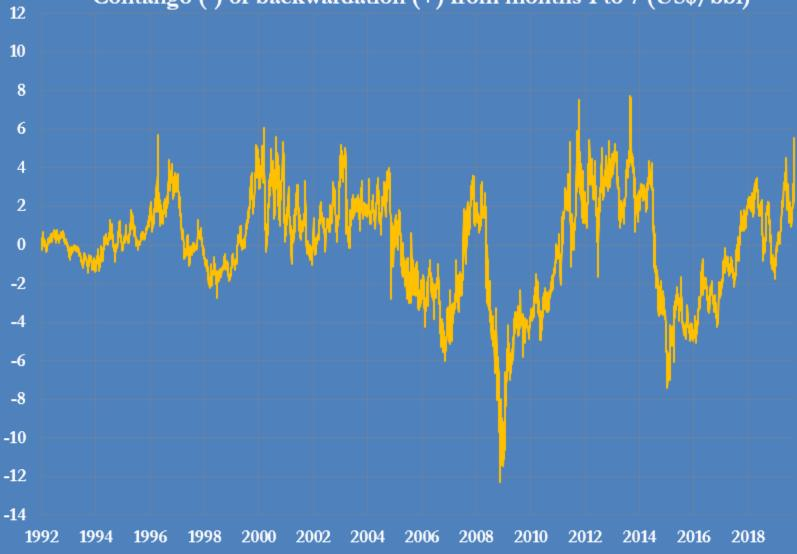
## Shape of the futures price curve in Brent crude Contango (-) or backwardation (+) from months 1 to 7 (US\$/bbl)



Price difference Brent month 1 and month 7 (U.S.\$/bbl)
Contango (-) or backwardation (+)

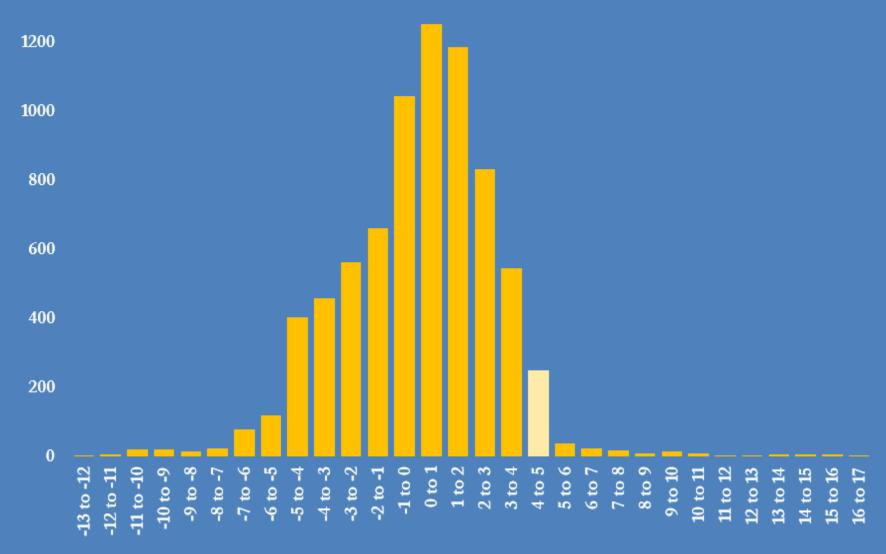
Source: ICE Futures, @JKempEnergy





Price difference Brent month 1 and month 7 (U.S.\$/bbl) Source: ICE Futures, @JKempEnergy Contango (-) or backwardation (+)

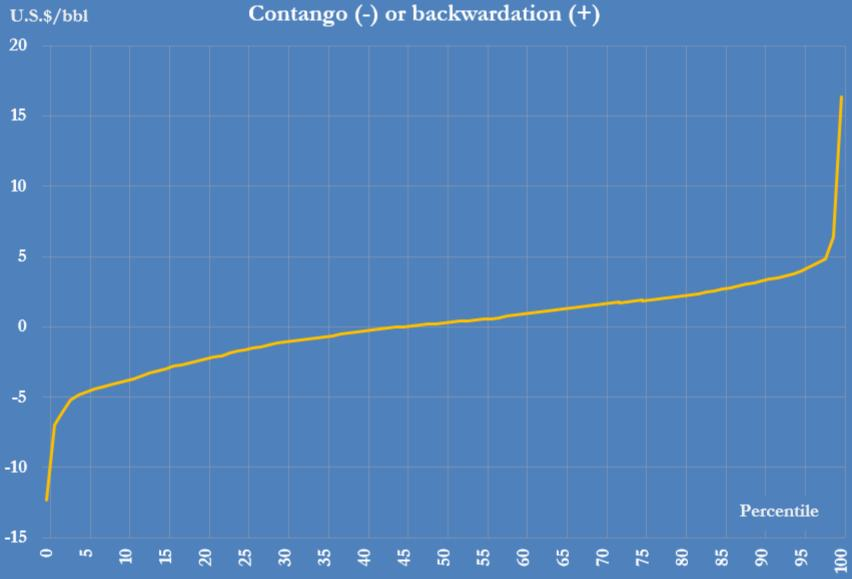
Brent calendar spread from month 1 to month 7 Frequency distribution (daily) 1990-2019, US\$ per barrel Contango (-) or backwardation (+)



Source: ICE Futures Europe

1400

## Brent calendar spread from month 1 to month 7 Percentiles 1990-2019, US\$ per barrel Contango (-) or backwardation (+)



Source: ICE Futures Europe

@JKempEnergy