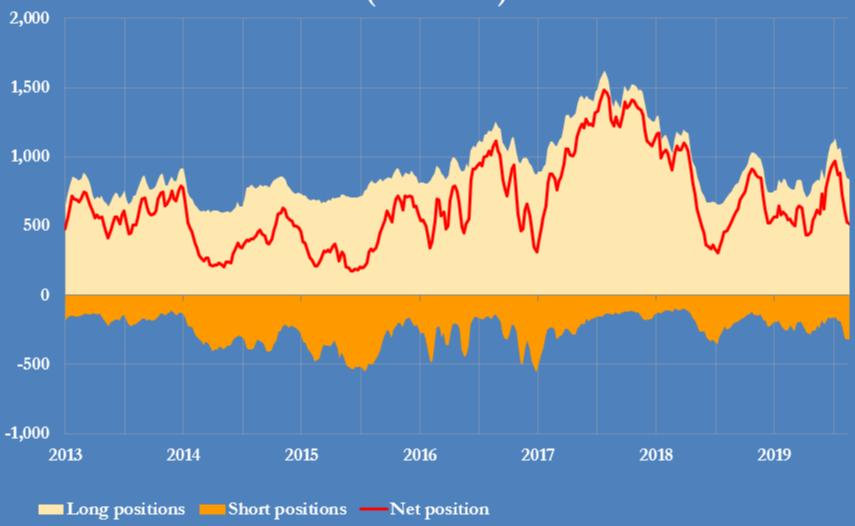
Hedge fund petroleum positions Close of business on February 18

JOHN KEMP REUTERS 24 Feb 2020 Money managers' total long and short positions in Brent, WTI, U.S. gasoline, U.S. heating oil and European gasoil (million bbl)



Source: U.S. Commodity Futures Trading Commission, ICE Futures Europe

@JKempEnergy

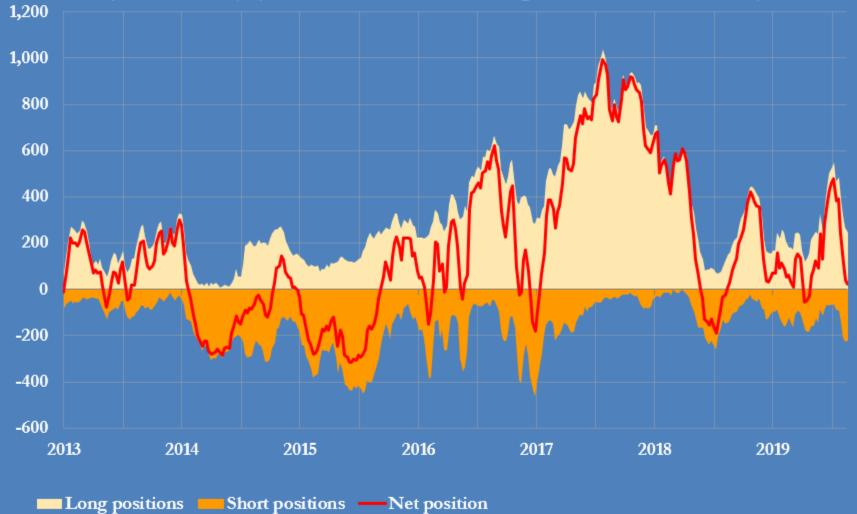
Money managers' total long and short positions in Brent, WTI, U.S. gasoline, U.S. heating oil and European gasoil (million bbl) (structural long and short positions shown)



■ Long positions ■ Short positions

Source: U.S. Commodity Futures Trading Commission, ICE Futures Europe @JKempEnergy

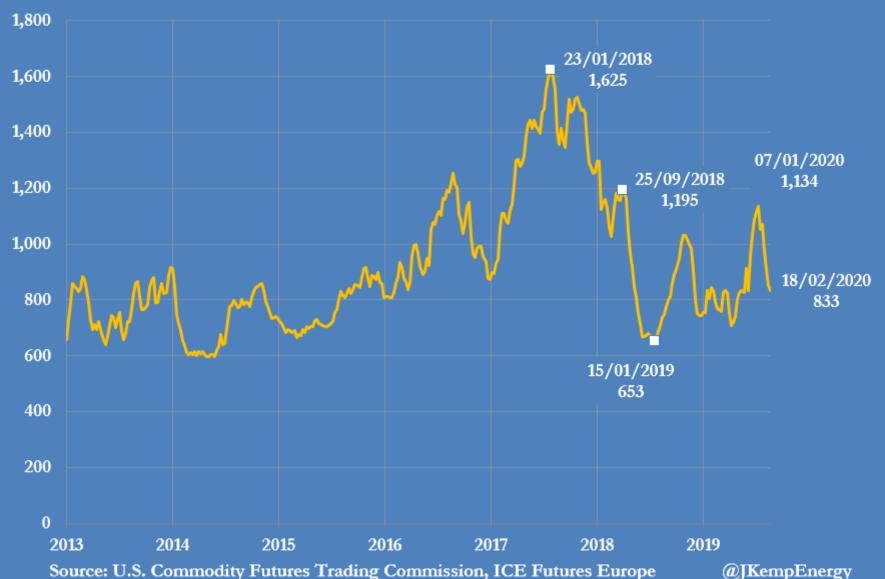
Money managers' total long and short positions in Brent, WTI, U.S. gasoline, U.S. heating oil and European gasoil (million bbl) (minus "structural" long and short positions)



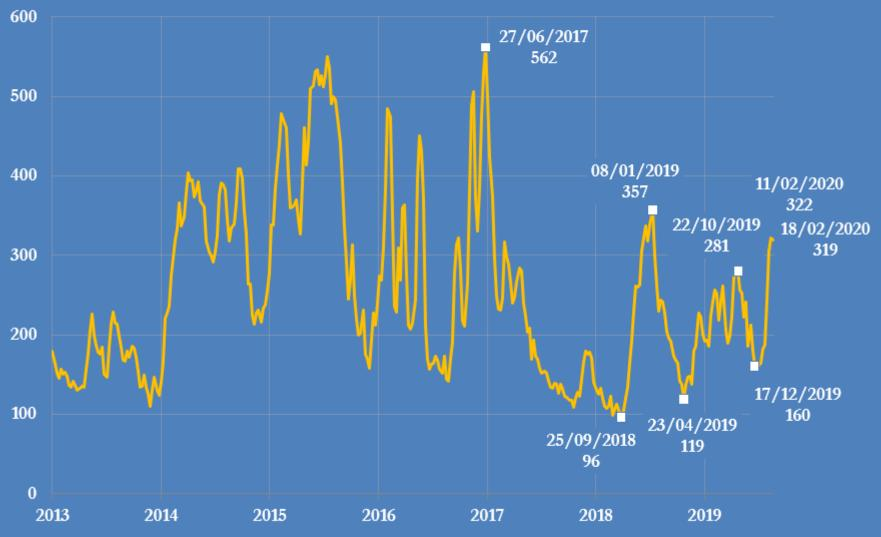
Source: U.S. Commodity Futures Trading Commission, ICE Futures Europe

@JKempEnergy

Money managers' total long positions in Brent, WTI, U.S. gasoline, U.S. heating oil and European gasoil (million bbl)



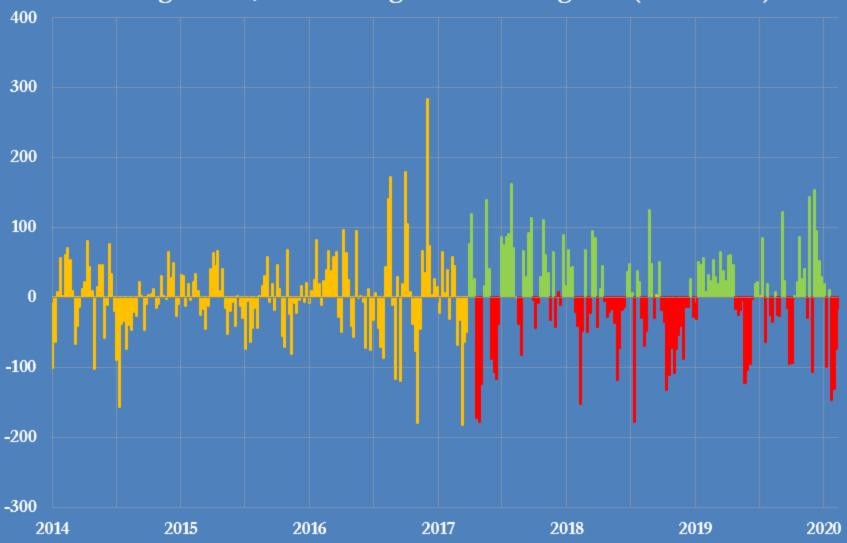
Money managers' total short positions in Brent, WTI, U.S. gasoline, U.S. heating oil and European gasoil (million bbl)



Source: U.S. Commodity Futures Trading Commission, ICE Futures Europe

@JKempEnergy

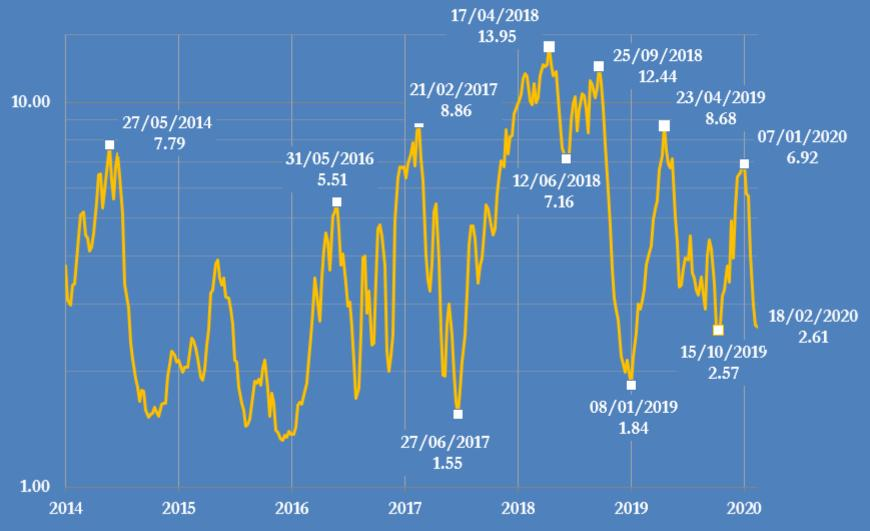
Money managers' weekly net position change in Brent, WTI, U.S. gasoline, U.S. heating oil and Euro gasoil (million bbl)



Source: U.S. Commodity Futures Trading Commission, ICE Futures Europe

@JKempEnergy

Ratio of money manager long to short positions in petroleum (Brent+WTI+gasoline+heating oil+ gasoil) (log-scale)



Source: U.S. Commodity Futures Trading Commission, ICE Futures Europe

@JKempEnergy

Ratio of money managers' long to short positions in crude, gasoline and middle distillates, 2017-2020 Brent, WTI, RBOB, U.S. heating oil and European gasoil, semi-log scale

