ICE commitments of traders reports Selected indicators

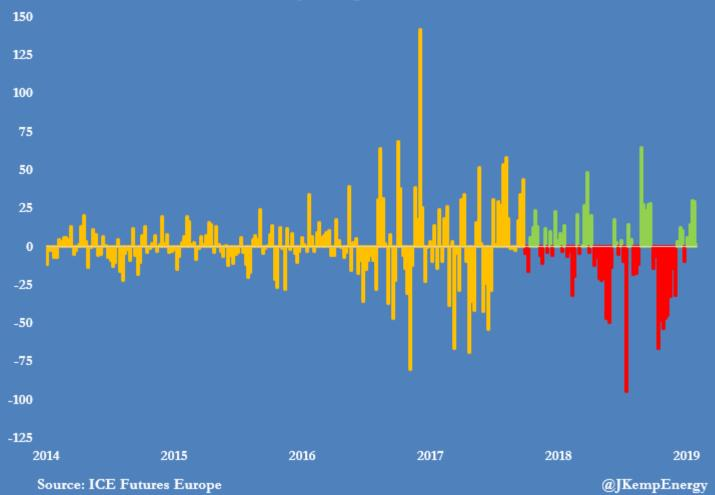
**JOHN KEMP REUTERS** Data for the week ending 5 Feb 2019 Hedge funds raised net long position in ICE Brent by +1 million bbl to 234 million bbl (longs +15mn, shorts+13mn)

Money managers' long and short positions in Brent futures and options contracts (million barrels) (ICE Brent)



Hedge funds have raised net long position in Brent in eight of the last nine weeks by a combined +97 million bbl since Dec 4

> Money managers' net long position in Brent weekly change, million bbl



Hedge fund ratio of long to short positions in Brent fell to 4.83 from 5.87 the prior week as funds added fresh short positions

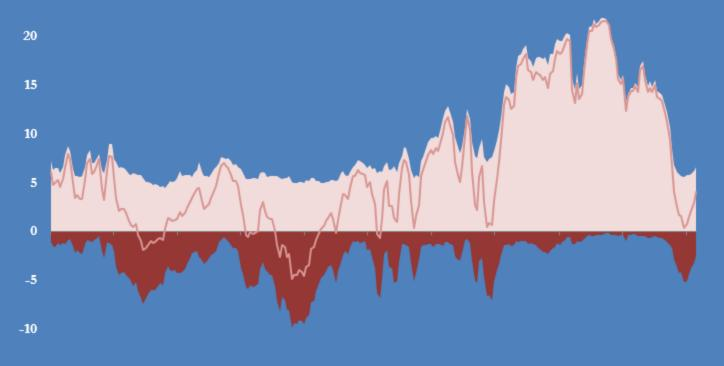


1.00

Jul 2013 Jan 2014 Jul 2014 Jan 2015 Jul 2015 Jan 2016 Jul 2016 Jan 2017 Jul 2017 Jan 2018 Jul 2018 Jan 2019

Source: ICE Futures Europe @JKempEnergy Hedge funds raised net long position in ICE gasoil by +1.04 million tonnes to 4.00 million tonnes (longs +0.35mn, shorts -0.70mn)

Money managers' long and short positions in ICE gasoil futures and options (million tonnes)



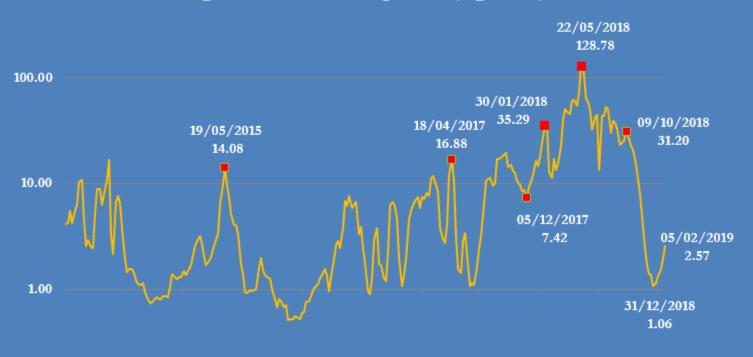
-15

25

Jan 2014 Jul 2014 Jan 2015 Jul 2015 Jan 2016 Jul 2016 Jan 2017 Jul 2017 Jan 2018 Jul 2018 Jan 2019

Source: ICE Futures Europe @JKempEnergy Hedge fund ratio of long to short positions in gasoil rose to 2.57 from 1.91 the prior week and a recent low of 1.06 on Dec 31

Ratio of money managers' long and short positions in ICE gasoil futures and options (*log scale*)



0.10

Jan 2014 Jul 2014 Jan 2015 Jul 2015 Jan 2016 Jul 2016 Jan 2017 Jul 2017 Jan 2018 Jul 2018 Jan 2019

Source: ICE Futures Europe @JKempEnergy