Global economy and oil prices Selected indicators

JOHN KEMP REUTERS 6 Feb 2019 China purchasing managers' index, 2005-2019 Manufacturing sector, monthly and 12-month average



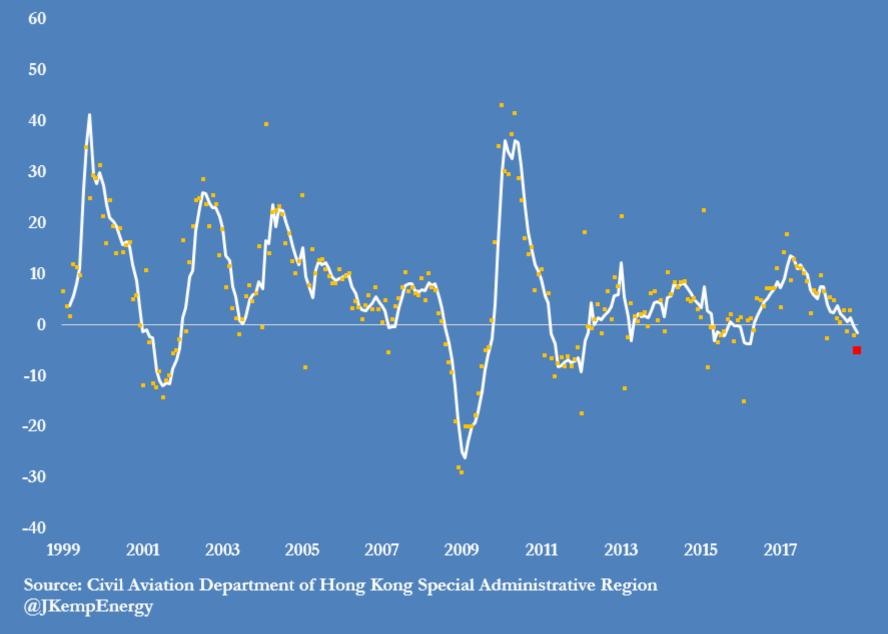
JPMorgan Global PMI New Export Orders Sub-index, 2010-2018



Source: Refinitiv Datastream

@JKempEnergy

Hong Kong air freight volume, 1998-2018 Percent change compared with prior year, monthly and 3-month average

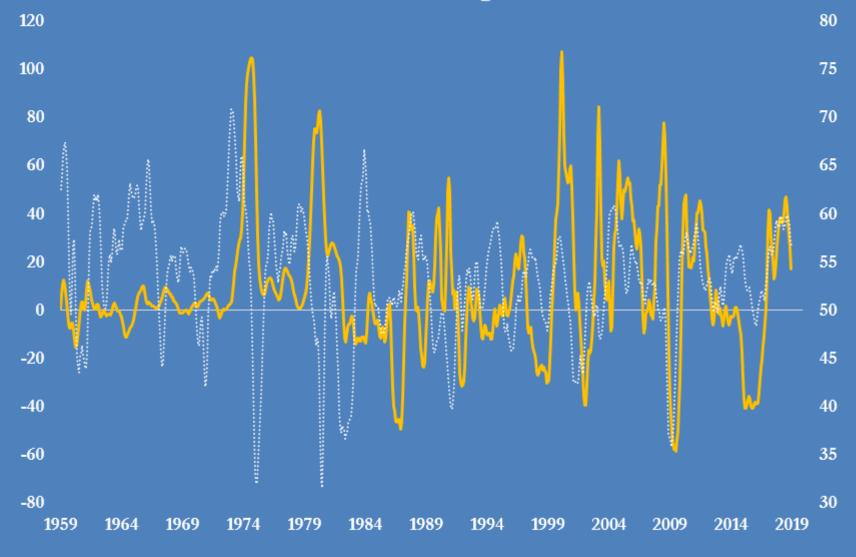




Source: Institute for Supply Management, Manufacturing Report on Business

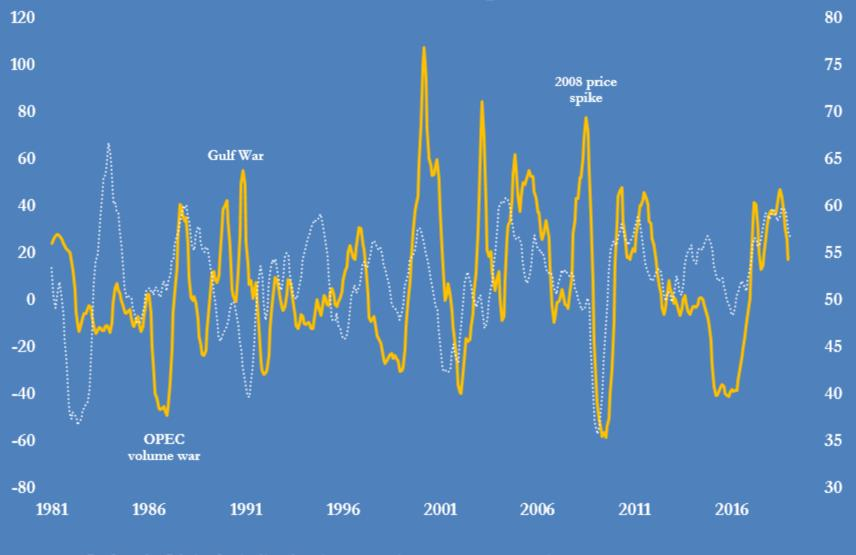
@JKempEnergy

U.S. light fuel oil prices and manufacturing activity, 1959-2019 3-month averages



Sources: BLS, ISM; @JKempEnergy

U.S. light fuel oil prices and manufacturing activity, 1981-2019 3-month averages



Sources: BLS, ISM; @JKempEnergy