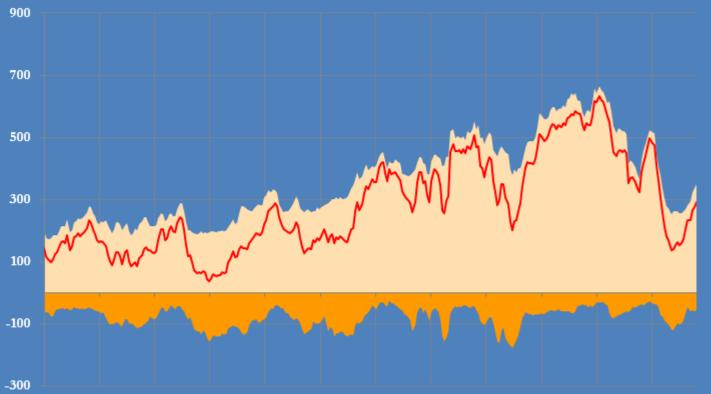
ICE commitments of traders reports Selected indicators

JOHN KEMP REUTERS Data for the week ending 26 Feb 2019

Hedge funds raised net long position in ICE Brent by +16 million bbl to 291 million bbl (longs +14mn, shorts -2mn)

Money managers' long and short positions in Brent futures and options contracts (million barrels) (ICE Brent)

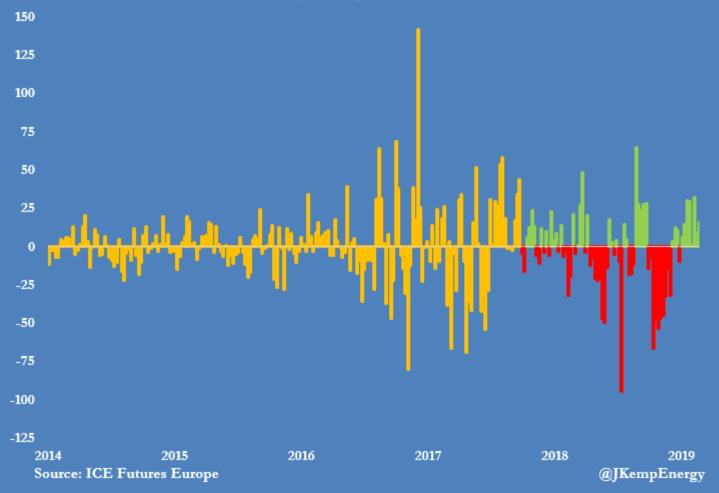


Apr 13 Oct 13 Apr 14 Oct 14 Apr 15 Oct 15 Apr 16 Oct 16 Apr 17 Oct 17 Apr 18 Oct 18

Gross Long Positions Gross Short Positions Net Long (+) or Short (-<u>) Position</u>

Hedge funds have raised net long position in Brent in 11 of the last 12 weeks by a combined total of +155 million bbl since Dec 4

Money managers' net long position in Brent weekly change, million bbl



Hedge fund ratio of long to short positions in Brent rose to 6.11 from 5.65 the prior week and recent low of 2.15 on Dec 11

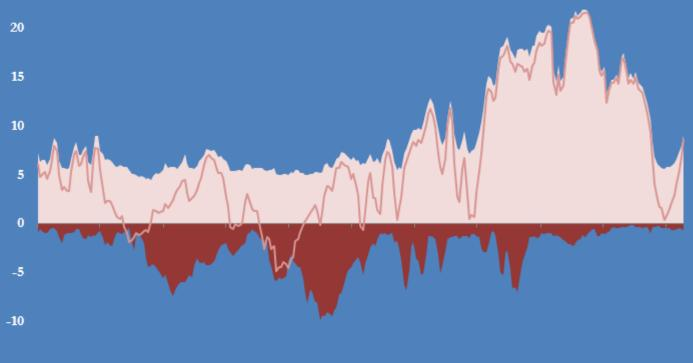


1.00

Jul 2013 Jan 2014 Jul 2014 Jan 2015 Jul 2015 Jan 2016 Jul 2016 Jan 2017 Jul 2017 Jan 2018 Jul 2018 Jan 2019

Hedge funds raised net long position in ICE gasoil by +1.70 million tonnes to 8.53 million tonnes (longs +1.11mn, shorts -0.58mn)

Money managers' long and short positions in ICE gasoil futures and options (million tonnes)



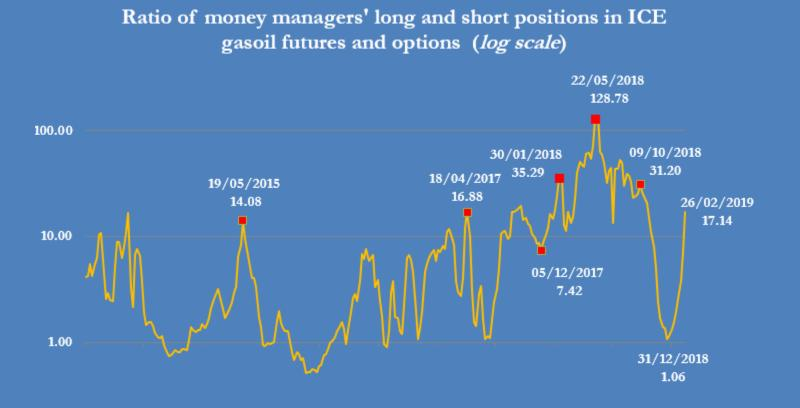
-15

25

Jan 2014 Jul 2014 Jan 2015 Jul 2015 Jan 2016 Jul 2016 Jan 2017 Jul 2017 Jan 2018 Jul 2018 Jan 2019

Gross Long Positions Gross Short Positions — Net Long (+) or Short (-) Position

Hedge fund ratio of long to short positions in gasoil rose to 17.14 from 7.14 the prior week and a recent low of 1.06 on Dec 31



0.10

Jan 2014 Jul 2014 Jan 2015 Jul 2015 Jan 2016 Jul 2016 Jan 2017 Jul 2017 Jan 2018 Jul 2018 Jan 2019